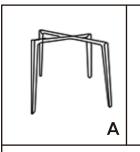
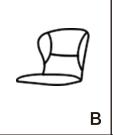
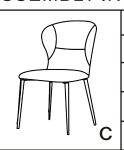
Sofoforma ASSEMBLY INSTRUCTIONS







DINING CHAIR PUMA				
DESCRIPTION		MEAS.	QTY	SKETCH
F	ALLEN KEY	ø 6	1	
E	ALLEN SCREW	ø 6*25	4	—
D	WASHER	ø 6	4	0

